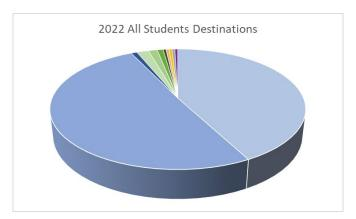
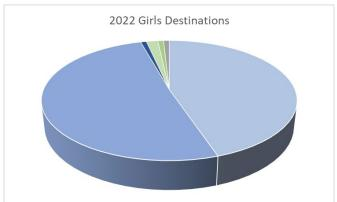
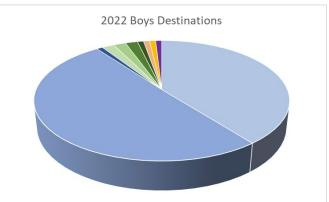
De La Salle School 2022 Leavers: Destinations Data

All Students

Destination	All	Female	Male	All	Female	Male
Sixth Form College	95	52	43	42%	45%	39%
College of Further Education	114	59	55	51%	51%	50%
School Year 12	2	1	1	1%	1%	1%
Apprenticeship Intermediate Level 2	4	2	2	2%	2%	2%
Apprenticeship Advanced Level 3	3	1	2	1%	1%	2%
Study Programme (Training)	2	0	2	1%	0%	2%
Employed with NVQ Level 2 Training	1	0	1	0%	0%	1%
Employed with Non-Accredited Training	1	0	1	0%	0%	1%
Re-Engagement Provision (PDO)	1	0	1	0%	0%	1%
Permanently Living Abroad	1	1	0	0%	1%	0%
NEET - Seeking	1	0	1	0%	0%	1%
TOTAL	225	116	109	100%	100%	100%

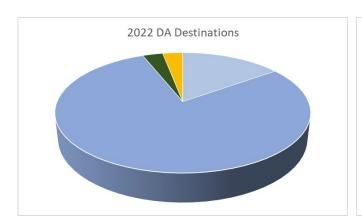


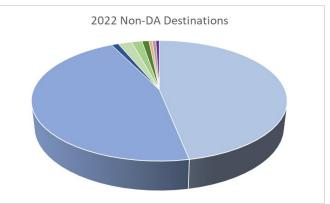




Disadvantaged Students

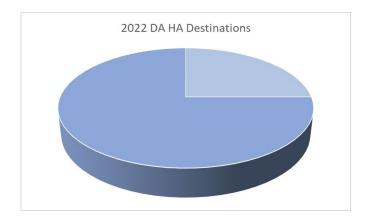
Destination	DA	Non-DA	DA	Non-DA
Sixth Form College	5	90	15%	47%
College of Further Education	26	88	79%	46%
School Year 12	0	2	0%	1%
Apprenticeship Intermediate Level 2	0	4	0%	2%
Apprenticeship Advanced Level 3	0	3	0%	2%
Study Programme (Training)	0	2	0%	1%
Employed with NVQ Level 2 Training	1	0	3%	0%
Employed with Non-Accredited Training	0	1	0%	1%
Re-Engagement Provision (PDO)	1	0	3%	0%
Permanently Living Abroad	0	1	0%	1%
NEET - Seeking	0	1	0%	1%
TOTAL	33	192	100%	100%





Disadvantaged students with high prior attainment

Destination	DA HA	
Sixth Form College	1	25%
College of Further Education	3	75%
TOTAL	4	100%



SEND Students

Destination	SEN Support	EHCP	SEN Support	EHCP
Sixth Form College	9	1	20%	14%
College of Further Education	32	4	73%	57%
Apprenticeship Intermediate Level 2	1	0	2%	0%
Study Programme (Training)	1	0	2%	0%
Employed with NVQ Level 2 Training	1	0	2%	0%
Re-Engagement Provision (PDO)	0	1	0%	14%
NEET - Seeking	0	1	0%	14%
TOTAL	44	7	100%	100%

