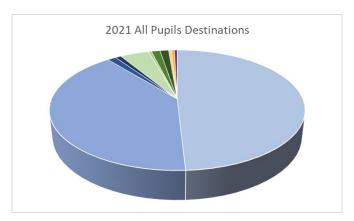
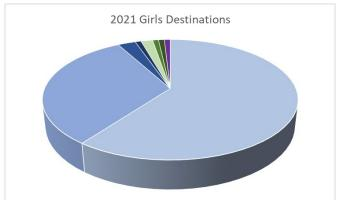
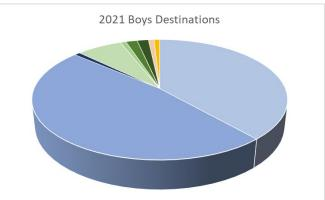
De La Salle School 2021 Leavers: Destinations Data

All Students

Destination	All	Female	Male	All	Female	Male
Sixth Form College	113	68	45	49%	60%	38%
College of Further Education	92	36	56	40%	32%	48%
School Year 12	3	3	0	1%	3%	0%
In Education – Out of Area	2	1	1	1%	1%	1%
Apprenticeship Intermediate Level 2	10	2	8	4%	2%	7%
Apprenticeship Advanced Level 3	1	0	1	0%	0%	1%
Study Programme (Training)	3	1	2	1%	1%	2%
Employed with NVQ Level 2 Training	3	1	2	1%	1%	2%
Employed with Non-Accredited Training	1	0	1	0%	0%	1%
Not capable of Work or Learning (Health)	1	0	1	0%	0%	1%
NEET - Seeking	1	1	0	0%	1%	0%
TOTAL	230	113	117	100%	100%	100%

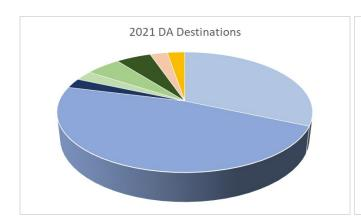


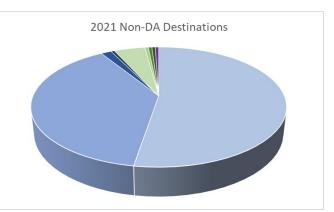




Disadvantaged Students

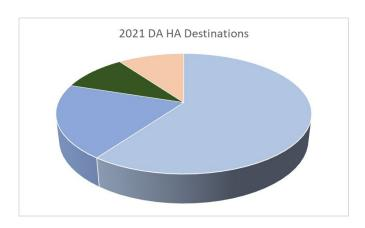
Destination	DA	Non-DA	DA	Non-DA
Sixth Form College	12	101	32%	53%
College of Further Education	18	74	47%	39%
School Year 12	0	3	0%	2%
In Education – Out of Area	1	1	3%	1%
Apprenticeship Intermediate Level 2	1	9	3%	5%
Apprenticeship Advanced Level 3	0	1	0%	1%
Study Programme (Training)	2	1	5%	1%
Employed with NVQ Level 2 Training	2	1	5%	1%
Employed with Non-Accredited Training	1	0	3%	0%
Not capable of Work or Learning (Health)	1	0	3%	0%
NEET - Seeking	0	1	0%	1%
TOTAL	38	192	100%	100%





Disadvantaged students with high prior attainment

Destination	DA	DA HA	
Sixth Form College	6	60%	
College of Further Education	2	20%	
Employed with NVQ Level 2 Training	1	10%	
Employed with Non-Accredited Training	1	10%	
TOTAL	10	100%	



SEND Students

Destination	SEN Support	EHCP	SEN Support	EHCP
Sixth Form College	5	0	13%	0%
College of Further Education	30	3	75%	60%
School Year 12	2	0	5%	0%
In Education – Out of Area	0	1	0%	20%
Apprenticeship Intermediate Level 2	2	0	5%	0%
Study Programme (Training)	1	0	3%	0%
NEET - Seeking	0	1	0%	20%
TOTAL	40	5	100%	100%

